
# PORTFOLIO MARIO QUEE






6m GABLE

- KEY FEATURES CONFIGURABLE FROM (6M x 5M) TO (6M x 100M)
  - · SMALLEST SEATING CAPACITY 14 PAX @ 30SQM (AWARDS)
  - · HIGHEST SEATING CAPACITY 1429 PAX @ 600SQM (CINEMA)

MARQUEE DESCRIPTION	$M^2$	CINEMA STYLE	COCKTAIL PARTY	DINNER DANCE	AWARDS GALA
6m x 5m	30	43	25	16	14
6m x 10m	60	86	50	32	27
6m x 15m	90	129	75	47	41
6m x 20m	120	171	100	63	55
6m x 25m	150	214	125	79	68
6m x 30m	180	429	250	158	136
6m x 35m	210	500	292	184	159
6m x 40m	240	571	333	211	182
6m x 45m	270	643	375	237	205
6m x 50m	300	714	417	263	227
6m x 55m	330	786	458	289	250
6m x 60m	360	857	500	316	273
6m x 65m	390	929	542	342	295
6m x 70m	420	1000	583	368	318
6m x 80m	480	1143	667	421	364
6m x 85m	510	1214	708	447	386
6m x 90m	540	1286	750	474	409
6m x 100m	600	1429	833	526	455



10m GABLE

- KEY FEATURES CONFIGURABLE FROM (10M x 5M) TO (10M x 100M)
  - · SMALLEST SEATING CAPACITY 23 PAX @ 50SQM (AWARDS)
  - · HIGHEST SEATING CAPACITY 1429 PAX @ 1000SQM (CINEMA)

MARQUEE DESCRIPTION	$M^2$	CINEMA STYLE	COCKTAIL PARTY	DINNER DANCE	AWARDS GALA
10m x 5m	50	71	42	26	23
10m x 10m	100	143	83	53	45
10m x 15m	150	214	125	79	68
10m x 20m	200	286	167	105	91
10m x 25m	250	357	208	132	114
10m x 30m	300	429	250	158	136
10m x 35m	350	500	292	184	159
10m x 40m	400	571	333	211	182
10m x 45m	450	643	375	237	205
10m x 50m	500	714	417	263	227
10m x 55m	550	786	458	289	250
10m x 60m	600	857	500	316	273
10m x 65m	650	929	542	342	295
10m x 70m	700	1000	583	368	318
10m x 80m	800	1143	667	421	364
10m x 85m	850	1214	708	447	386
10m x 90m	900	1286	750	474	409
10m x 100m	1000	1429	833	526	455



15m GABLE

- KEY FEATURES  $\circ$  CONFIGURABLE FROM (15M x 5M) TO (15M x 100M)
  - · SMALLEST SEATING CAPACITY 34 PAX @ 75SQM (AWARDS)
  - · HIGHEST SEATING CAPACITY 2143 PAX @ 1500SQM (CINEMA)

MARQUEE DESCRIPTION	$M^2$	CINEMA STYLE	COCKTAIL PARTY	DINNER DANCE	AWARDS GALA
15m x 5m	75	107	63	39	34
15m x 10m	150	214	125	79	68
15m x 15m	225	321	188	118	102
15m x 20m	300	429	250	158	136
15m x 25m	375	536	313	197	170
15m x 30m	450	643	375	237	205
15m x 35m	525	750	438	276	239
15m x 40m	600	857	500	316	273
15m x 45m	675	964	563	355	307
15m x 50m	750	1071	625	395	341
15m x 55m	825	1179	688	434	375
15m x 60m	900	1286	750	474	409
15m x 65m	975	1393	813	513	443
15m x 70m	1050	1500	875	553	477
15m x 75m	1125	1607	938	592	511
15m x 80m	1200	1714	1000	632	545
15m x 85m	1275	1821	1063	671	580
15m x 90m	1350	1929	1125	711	614
15m x 95m	1425	2036	1188	750	648
15m x 100m	1500	2143	1250	789	682



SIZE

20m GABLE

- KEY FEATURES CONFIGURABLE FROM (20M x 5M) TO (20M x 100M)
  - · SMALLEST SEATING CAPACITY 45 PAX @ 100SQM (AWARDS)
  - · HIGHEST SEATING CAPACITY 2857 PAX @ 2000SQM (CINEMA)

MARQUEE DESCRIPTION	$M^2$	CINEMA STYLE	COCKTAIL PARTY	DINNER DANCE	AWARDS GALA
20m x 5m	100	143	83	53	45
20m x 10m	200	286	167	105	91
20m x 15m	300	429	250	158	136
20m x 20m	400	571	333	211	182
20m x 25m	500	714	417	263	227
20m x 30m	600	857	500	316	273
20m x 35m	700	1000	583	368	318
20m x 40m	800	1143	667	421	364
20m x 45m	900	1286	750	474	409
20m x 50m	1000	1429	833	526	455
20m x 55m	1100	1571	917	579	500
20m x 60m	1200	1714	1000	632	545
20m x 65m	1300	1857	1083	684	591
20m x 70m	1400	2000	1167	737	636
20m x 75m	1500	2143	1250	789	682
20m x 80m	1600	2286	1333	842	727
20m x 85m	1700	2429	1417	895	773
20m x 90m	1800	2571	1500	947	818
20m x 95m	1900	2714	1583	1000	864
20m x 100m	2000	2857	1667	1053	909



SIZE KEY FEATURES 25m GABLE

- KEY FEATURES CONFIGURABLE FROM (25M x 5M) TO (25M x 100M)
  - · SMALLEST SEATING CAPACITY 57 PAX @ 125SQM (AWARDS)
  - · HIGHEST SEATING CAPACITY 3571 PAX @ 2500SQM (CINEMA)

MARQUEE DESCRIPTION	$M^2$	CINEMA STYLE	COCKTAIL PARTY	DINNER DANCE	AWARDS GALA
25m x 5m	125	179	104	66	57
25m x 10m	250	357	208	132	114
25m x 15m	375	536	313	197	170
25m x 20m	500	714	417	263	227
25m x 25m	625	893	521	329	284
25m x 30m	750	1071	625	395	341
25m x 35m	875	1250	729	461	398
25m x 40m	1000	1429	833	526	455
25m x 45m	1125	1607	938	592	511
25m x 50m	1250	1786	1042	658	568
25m x 55m	1375	1964	1146	724	625
25m x 60m	1500	2143	1250	789	682
25m x 65m	1625	2321	1354	855	739
25m x 70m	1750	2500	1458	921	795
25m x 75m	1875	2679	1563	987	852
25m x 80m	2000	2857	1667	1053	909
25m x 85m	2125	3036	1771	1118	966
25m x 90m	2250	3214	1875	1184	1023
25m x 95m	2375	3393	1979	1250	1080
25m x 100m	2500	3571	2083	1316	1136

#### STRUCTURE MARQUEE DOUBLE DECKER



SIZE KEY FEATURES 17.5m AND 25m GABLES

- $\circ$  AVAILABLE IN (17.5M x 40M) AND (25M x 40M)
- IDEAL FOR DUAL FUNCTIONS AND HOSPITALITY
- · EXTERNAL AND INTERNAL STAIRCASE OPTIONS AVAILABLE
- BALCONY INSTALLATION IDEAL FOR PRODUCT LAUNCHES, RACING OR HOSPITALITY EVENTS



#### STRUCTURE MARQUEE CLEAR PVC



20m GABLE

- KEY FEATURES CONFIGURABLE FROM (20M x 5M) TO (20M x 100M)
  - · SMALLEST SEATING CAPACITY 45 PAX @ 100SQM (AWARDS)
  - · HIGHEST SEATING CAPACITY 2857 PAX @ 2000SQM (CINEMA)



#### STRUCTURE SNOWPEAK





SIZE KEY FEATURES 5v5

- $\, \cdot \,$  EASE OF INSTALLATION AND DISMANTLING
- AVAILABLE WITH OPEN OR CLOSED SIDE WALLS
- SUITABLE TO MOST TERRAINS AS A STAND ALONE OR LINKED SOLUTION




8x8

#### STRUCTURE DOMES



 $36m^2$  ,  $68m^2$  ,  $100m^2$  ,  $175m^2$ 

- KEY FEATURES CONNECT MULTIPLE DOMES TOGETHER
  - · CONFIGURABLE FULLY OPEN, PARTIALLY OPEN, FULLY CLOSED
  - · OPTIONS FOR BRANDING
  - · LIGHTING AVAILABLE IN VARIOUS COLOURS
  - · MOUNTABLE AV



#### STRUCTURE BEDOUINS



SIZE KEY FEATURES VARIOUS SIZES AVAILABLE OR CUSTOM MADE TO CLIENT REQUIREMENT

- KEY FEATURES CONNECT MULTIPLE BEDUOINS TOGETHER
  - · EASE OF INSTALLATION AND DISMANTLING



## STRUCTURE ARMBRUSTER




15M WIDTH

- CONFIGURATIONS 15M x 27M WITH 3 X CENTRE POLES
  - 15M x 21M WITH 2 X CENTRE POLES
  - 15M x 15M WITH 1 X CENTRE POLES



## STRUCTURE HEXAGONAL



10x10

- KEY FEATURES GLASS AND CASSETTE UNIT
  - IDEAL FOR RECEPTION OR OFFICE UNIT



#### STRUCTURE SERVICE UNITS



**VARIOUS SIZES** 

- KEY FEATURES CAN BE UTALISED AS SERVICE UNITS FOR KITCHEN AND CATERING FACILITIES
  - USED AS STORAGE FACILITIES DURING EVENTS
  - STAFF OR BACK OFFICES SET-UP DURING EVENTS



#### STRUCTURE RAISED PLATFORMS



- KEY FEATURES ACCOMMODATE STRUCTURES ON UNEVEN TERRAIN
  - ELEVATE STRUCTURES FOR ADDITIONAL PROMINENCE
  - RAISED DECK EXTENSIONS
  - · ADDITIONAL SEATING CAPACITY
  - · CONFIGURABLE TO CLIENT REQUIREMENT



#### STRUCTURE INTERNAL FITOUT AND FURNITURE



- KEY FEATURES FULL INTERIOR LAYOUT AND DESIGN
  - CUSTOM ELEMENTS MANUFACTURED BY THE GL EVENTS SA FACTORIES
  - FURNITURE ELEMENTS SUPPLIED FROM WIDE STOCK RANGE





# CONTACT

#### JOHANNESBURG

info.za@gl-events.com+27 11 210 2500

CAPE TOWN

☑ cape@gl-events.com

☎ +27 21 526 3200

#### DURBAN

■ durban@gl-events.com★27 31 579 3255







